Automatic signal monitoring • Advanced anti oscillation

Automatic gain control

STEALTH X6 EXTREME POWER CELLULAR **BUILDING BOOSTER SOLUTIONS**

For use in Locations with Poor Outdoor and Poor Indoor Cellular Signal

Stealth X6 home and building boosters increase the cell phone or mobile device incoming and outgoing cellular signals. They can help eliminate dropped calls and increase battery life and data speeds with simultaneous boost of both voice and data services. The LED console display signal level indicators help make installation guick and easy.

The Smoothtalker Stealth X6 Building Boosters are the most technologically advanced wireless cellular signal boosters made. They feature proprietary "Stealthtech technology" that prevent shutdowns from poor antenna placement and changing environment.

This advanced technology protects the cellular towers from overloading and provides maximum signal coverage to the to the mobile device. Stealth X6 boosters are recommended for use up to 50 km from the cell tower.

STEALTH X6 SERIES	X660	X665	X670
Gain	60dB	65dB	70dB
Up to sqft	5000	8000	18000
	_		
Size			

How it works:

The system includes a inside antenna, outside antenna, all connection cables and the booster unit. The outside antenna receives cellular signal from the tower and sends it to the booster unit which then amplifies this signal and sends it into the building via the inside antenna. The inside antenna receives cellular signal from the phone or cellular device and sends it to the booster unit which then amplifies the signal and sends it back to the cellular tower via the outside antenna.

Which Booster model do I need to cover my area?

First you should determine the signal strength outside the building. Then see the chart below to see how much area you can expect to cover.

In locations where the outside signal is weak, a higher gain or higher power model booster unit will be required in order to increase the coverage area.

Example:

If the outside signal is fair to good, the Stealth X660 model can cover up to 5000 sqft.

However if the outside signal is poor the coverage area will be reduced and in cases where the outside signal is extremely low the coverage area could be only a few feet from the inside antenna.

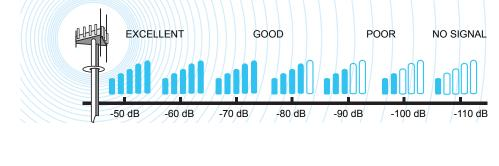
(See coverage area and signal strength charts below to help determine which model you need) NOTE: Stealth X6 boosters are recommended for use up to 50 km from the cellular tower.

STEALTH X6 series		MODELS AND COVERAGE A	AREA
OUTSIDE CELLULAR SIGNAL LEVEL	X660 COVERAGE AREA SQFT.	X665 COVERAGE AREA SQFT.	X670 COVERAGE AREA SQFT.
5 bars	5000	8000	18000
4 bars	3000	4500	10000
3 bars	1500	2500	5500
2 bars	750	1500	3500
1 bar	500	700	1500
0-1 bar	300	500	1000

^{*}Above info varies with terrain and cell tower settings. Find your outside signal strength

Use the signal bar indicator on your cellular device to determine the approximate outside signal strength as per the chart below. Note: Even if your device shows no bars or "no service" it is possible that there is enough cellular signal for the booster to achieve communication with the network.

Assessing your outside cellular signal level



- If mounting the antenna outside is not possible place it on a window where the strongest signal is indicated on your cellular device. • Inside and outside antennas require as much distance (separation) between them as possible to avoid feedback loop (oscillation).
- When feedback occurs the booster automatically lowers its gain which reduces coverage area. If this occurs you should turn off the unit and try to relocate the antennas to be further apart. Flashing green LED lights indicate gain reduction. If the green lights on the booster are flashing, please refer to the user manual for detailed instructions on how to interpret the flashes.
- Perform a test installation with the booster kit before drilling any holes in walls to ensure that you have the correct booster kit model which achieves the desired coverage area.
- POWER and GAIN

STEALTHTECH FEEDBACK OSCILLATION & STRONG SIGNAL OVERLOAD PROTECTION Smoothtalker proprietary STEALTHTECH® technology amplifiers and boosters automatically control power and gain to eliminate

Installation and Setup

feedback loop (oscillation) and strong signal overload from nearby towers. These automatic functions can reduce gain which will be

indicated by flashing green gain LED lights on the booster indicator panel. See below steps to ensure proper installation and achieve maximum coverage area.

Gain reduction due to Feedback Loop Oscillation: a) This type of gain reduction is caused by the antennas being placed too close to each other (Figure 1 below) which creates

REASONS for REDUCED GAIN:

a signal feedback loop. If you increase the distance between the inside and outside antennas either vertically and or horizontally

affected. There is no need to make any adjustments to your installation.

it will increase gain and provide a larger coverage area. Gain reduction due to Strong Signal Overload (caused when you are located close to a cell tower)

b) If strong signal is coming from your own cellular service provider, gain reduction is OK and the coverage area should not be

c) If the strong signal is coming from a cellular tower which is not your own service provider, you may experience unwanted gain reduction. In this case you can try to increase your gain by moving the outside antenna to a different location which points

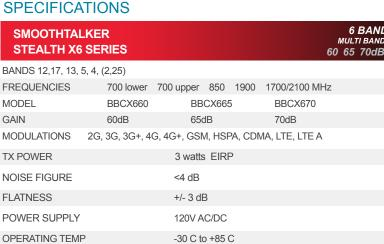
more to your own cellular provider tower or use a Smoothtalker Beam directional antenna which points directly at your own cell tower. (Note in some cases this may not help if all the cell towers are located in the same direction or line of sight or very close to each other).

Determining if gain reduction is caused by Strong Signal Overload or Feedback Oscillation: d) Strong Signal overload check: Turn off the booster, remove the inside antenna and turn on the booster. If the green gain lights are flashing it means there is strong signal present and you should follow the steps in paragraph b and c above.

there is feedback loop oscillation present (Figure 1 below) and you should follow the steps in paragraph a above to eliminate any oscillation. Feedback Loop Oscillation

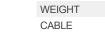
e) Feedback Loop (Oscillation) check: once you have determined that there is no Strong Signal Overload gain reduction (per paragraph d above), then connect both antennas to the booster and turn it on. If the gain lights are flashing it means





L 4.72" x W 4.25" x H 1.25" (inch) L 12 x W 10.8 x H 3.2 (cm)

1.5 lbs / 0.660 kg INCLUDED IN ALL KITS



FREQUENCIES

MODULATIONS

NOISE FIGURE

POWER SUPPLY

DIMENSIONS

TX POWER

FLATNESS

MODEL

GAIN

© Smoothtalker® Cellular Signal Boosters - Boosting Your Signal Anywhere

In 2001 we designed the first mobile digital Cellular Signal Booster in North America. We continue to lead with the most powerful and intelligent cellular boosters in the world



Industry Canada



